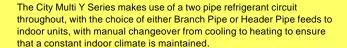


PUHY-P400YJM-A

Standard Y Series 16hp Outdoor Unit

R410A Heat Pump





Pictures not to scale



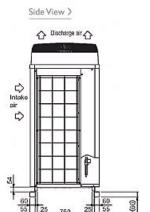
Product Details

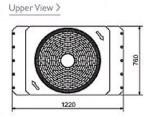
PUHY-P400YJM-A	
Capacity (kW):	
Heating (Nominal)	50.0
Cooling (Nominal)	45.0
Heating (UK)	47.5
Cooling (UK)	42.3
Power Input (kW) Heating (Nominal)	12.82
Power Input (kW) Cooling (Nominal)	13.11
Power Input (kW) Heating (UK)	17.18
Power Input (kW) Cooling (UK)	8.46
Max No. of Connectable Indoor Units	34
Airflow(m3/min)	210
Noise (dBA)	61
Width - mm	1220
Depth - mm	760
Height - mm	1710
Weight - kg	250
Electrical Supply	380-415v, 50Hz
Phase	3
Mains Cable No. Cores	4 + earth
Starting Current (A)	8
Running Current (A) - Heating	19.8
Running Current (A) - Cooling	20.2
Fuse Rating (BS88) - HRC (A)	32

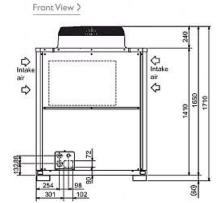
Piping Restrictions	
Total Piping Length (m)	1000
Furthest Piping Length (m)	165
Furthest Piping Length after 1st Branch (m)	40
Between Indoor and Outdoor Units - Height (m)	50
Between Indoor and Indoor Units - Height (m)	15

Dimension

PUHY-P400YJM-A









Tel:

Fax:

Telephone: 01707 282880

Email: air.conditioning@meuk.mee.com Website: http://www.mitsubishielectric.co.uk/aircon

Mitsubishi Electric reserves the right to make any variation in technical specification to the equipment described, or to withdraw or replace products without prior notification or public announcement.



